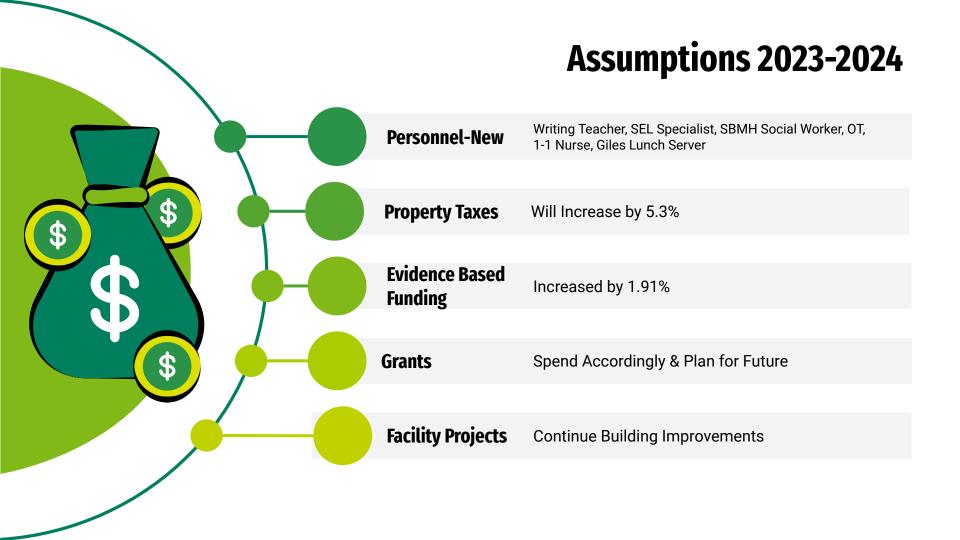
# Norridge School District 80

FY 24 Tentative Budget Report





### **Federal & State Grants**

### **ESSER III-ARP**

- Chillers
- SW
- Summer School

### **CURES**

- After school Enrichment
- After school Tutoring

### **SBMH**

 School Based Mental Health SW



## **Community Grant**

Social Emotional Specialist

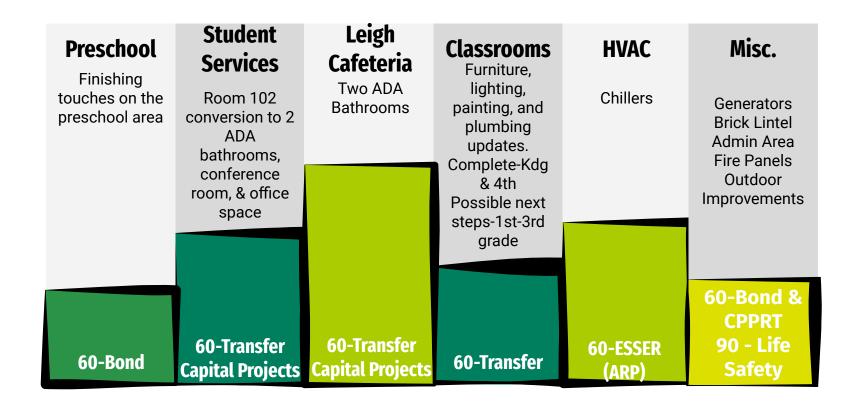
## Preschool For All (PFA)

- Staff
- Supplies

### **Other**

- IDEA
- Title
- StateMaintenance

## **Current Facility Projects**




#### NORRIDGE SCHOOL DISTRICT 80

**Tentative Budget FY 24** 

	10 Education	20	40	70		30	50	60	80	90
		Operations & Maintenance	Transportation	Working Cash	Total Operating Funds	Debt Services	Municipal Retirement & Social Security	Captial Projects	Tort	Fire Prevention & Safety
Fund Balance - July 1, 2023	1,813,345	800,745	209,713	2,672,312	5,496,115	68,832	179,997	1,953,888	128,974	253,741
Revenues	12,025,340	1,281,990	254,547	50,500	13,612,377	132,680	291,904	890,000	53,141	236,313
Expenditures	12,082,246	1,290,765	390,000	0	13,763,011	138,000	335,280	2,527,500	128,000	325,000
Excess of Rev over Exp	(56,906)	(8,775)	(135,453)	50,500	(150,634)	(5,320)	(43,376)	(1,637,500)	(74,859)	(88,687)
Transfers	-	(400,000)	÷	÷	8	-	8	400,000	3	*
Bond Proceeds										
Fund Balance - June 30, 2024	1,756,439	391,970	74,260	2,722,812	5,345,481	63,512	136,621	716,388	54,115	165,054

### **Fund Balances & Tax Revenue**



July August September